

Multimode Relay MT

- 2/3 pole 10A, 2 form C (CO) or 3 form C (CO) contacts
- **■** DC and AC coils
- Mechanical indicator as standard
- **■** Electrical indicator
- New test system with front operated finger protected push-to-test button and integral locking test tab
- **■** White write on panel

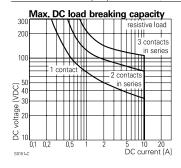
Typical applications Mechanical engineering, plant control

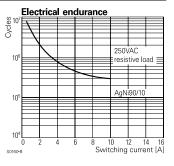
Approvals		

, .p.p
VDE REGNr. 6182, cULus E214025
Technical data of approved types on request

Contact Data						
Contact arrangement	2 form (rm C (CO) or 3 form C (CO)				
Rated voltage		240VAC				
Max. switching voltage		400VAC				
Rated current	10A	10A	4A			
Limiting making current, max. 20ms	3 20A	20A	8A			
Limiting breaking current	10A	10A	4A			
Switching power	2500VA	2500VA	500 VA			
Contact material	AgNi90/10	AgNi90/10	AgNi90/10			
	-	gold plated	gold plated			
Contact style	single	single	bifurcated			
	contact	contact	contact			
Min. recommended contact load	12V	20mV	20mV			
	at 10mA	at 1mA	at 1mA			
Initial voltage drop	30mV	at 100mA/6VA	C/1kHz			
Frequency of operation, with/withou	ıt load	1200/6000h ⁻¹	<u> </u>			
Operate time max., DC coil		15ms				
Release time max., DC coil		10ms				
Bounce time max., DC coil, form A	form B	4/5ms				

Contact ratin	gs		
Туре	Contact	Load	Cycles
IEC 61810			
MT22 DC coil	C (CO)	10A, 250VAC, cosφ=1, 35°C	100x10 ³
MT22 AC coil	C (CO)	10A, 250VAC, cosφ=1, 35°C	20x10 ³
MT32 DC coil	C (CO)	10A, 250VAC, cosφ=1, 35°C	100x10 ³
MT32 AC coil	C (CO)	10A, 250VAC, cosφ=1, 35°C	20x10 ³
MT2	C (CO)	10A, 250VAC, resistive, 40°	30x10 ³
MT2	A (NO)/B (NC)	B300 40°C	6.000
MT2	C (CO)	4A, 25VAC, resistive, bifurcated,	40°C 30x10 ³
MT3	C (CO)	10A, 250VAC, resistive, 40°C	$30x10^3$
UL 508			
MT3	A (NO)/B (NC)	B300, 40°C	6.000
MT3	C (CO)	4A 25VAC resistive bifurcated	40°C 30x10 ³







Contact Data (continued)	
Mechanical endurance	
DC coil	20x10 ⁶ operations
AC coil	20x10 ⁶ operations

Coil I	Data								
Coil vo	Coil voltage range			6 t	o 220VDC				
				6 t	o 230VAC	230VAC			
Operat	tive rang	e, IEC 61810	0		2				
Coil ins	sulation	system acco	rding UL	cla	ss 130 (B)				
Coil c	ode	Rated	Operate	Release	Coil	Rated coil			
STD	PD ³⁾	voltage	voltage	voltage	resistance	power			
		VDC	VDC	VDC	$\Omega \pm 10\%^{1)2)}$	W			
006	0A6	6	4.5	0.6	32	1.1			
012	0B2	12	9.0	1.2	110	1.3			
024	0C4	24	18.0	2.4	475	1.2			
048	0E8	48	36.0	4.8	2000	1.2			
060	0G0	60	45.0	6.0	2850	1.3			
110	1B0	110	82.5	11.5	10000 ¹⁾	1.2			
220	2C0	220	165.0	22.0	40000 ²⁾	1.2			

1) Coil resistance ±12%, 2) Coil resistance ±15%

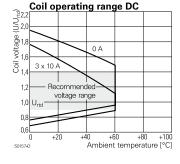
3) Protection diode PD; standard polarity: 2-pole relays: +2 / -7, 3-pole relays: +2 / -10 All figures are given for coil without pre-energization, at ambient temperature +23°C

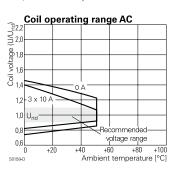
Coll	versions, AC	COII, 50/60HZ

Con vers	ions, ac co)II, 50/60FIZ			
Coil	Rated	Operate	Release	Coil	Rated coil
code	voltage	voltage	voltage	resistance	power
		50/60Hz	50/60Hz		50/60Hz
	VAC	VAC	VAC	$\Omega \pm 10\%^{1)}$	VA
006	6	4.8/5.1	2.4	5.3	2.29/1.98
012	12	9.6/10.2	4.8	24	2.19/1.86
024	24	19.2/20.4	9.6	86	2.26/1.95
048	48	38.4/40.8	19.2	345	2.28/1.97
060	60	48.0/51.0	24.0	544	2.27/1.96
115	115	92.0/97.8	46.0	2000	2.37/2.00
230	230	184.0/195.5	92.0	8300 ¹⁾	2.32/1.96

1) Coil resistance ±12%

All figures are given for coil without pre-energization, at ambient temperature +23°C







Multimode Relay MT (Continued)

Insulation Data		
Initial dielectric strength		
between open contacts	1500Vrms	
between contact and coil	2500Vrms	
between adjacent contacts	2500Vrms	
Clearance/creepage		
between contact and coil	≥2.8/4mm	
between adjacent contacts	≥2.8/4mm	
Material group of insulation parts	Illa	

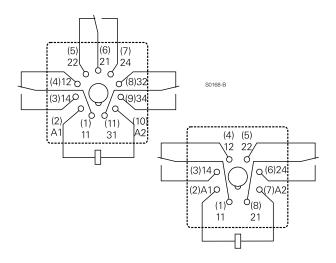
Other Data	
Material compliance: EU RoHS/	ELV, China RoHS, REACH, Halogen content
refer to	the Product Compliance Support Center at
www.tycoelectronic	cs.com/customersupport/rohssupportcenter
Ambient temperature	
DC coil	-40 to +60°C
AC coil	-40 to +50°C
Category of environmental prote	ection
IEC 61810	RTI - dust protected
Vibration resistance (functional),	
form A (NO)/form B (NC)	5/2g
Shock resistance (functional),	
form A (NO)/form B (NC)	50/10g
Terminal type	plug-in
Cover retention, pull/push force	100/100N
Weight	80g
Packaging unit	25 pcs.

Accessories

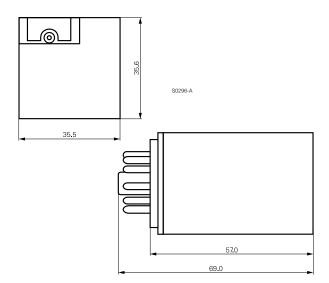
For details see datasheet Accessories Multimode Relay MT
Note: indicated contact ratings and electrical endurance data for direct
wiring of relays (according IEC 61810-1); for relays mounted on sockets
deratings may apply.

Terminal assignment

Bottom view on pins



Dimensions





Multimode Relay MT (Continued)

Product	code structure		Typical product code MT	3	2	6	230
Туре							
M	T Multimode Relay MT						
Contact of	configuration						
2	2 form C contacts (2 CO contacts), 8-pin	3	3 form C (3 CO contacts), 11-pin				
Contact i	material						
2	AgNi 90/10	В	AgNi 90/10 bifurcated contacts, gold plated				
3	AgNi 90/10, gold plated						
Version							
1	DC with test button	6	AC with test button				
3	DC with test button	8	AC with test button				
	and bipolar LED		and LED				
Coil							,
	oil code: please refer to coil versions table						

Other types on request

Product code	Contact configuration	Contact material	Version	Coil	Part number
MT221012	2 form C	AgNi 90/10	DC	12VDC	4-1393090-9
MT221024	2 CO contacts		with test button	24VDC	5-1393090-0
MT221048	8-pin			48VDC	5-1393090-1
MT221060	·			60VDC	5-1393090-2
MT221110				110VDC	5-1393090-3
MT221220				220VDC	5-1393090-4
MT223024			DC+LED+test button	24VDC	5-1393090-7
MT226012			AC	12VAC	6-1393090-3
MT226024			test button	24VAC	6-1393090-4
MT226048				48VAC	6-1393090-5
MT226115				115VAC	6-1393090-7
MT226230				230VAC	6-1393090-8
MT228024			AC+LED	24VAC	6-1393090-9
MT228115			test button	115VAC	7-1393090-0
MT228230			1	230VAC	7-1393090-1
MT321012	3 form C	AgNi 90/10	DC	12VDC	6-1393091-8
MT321024	3 CO contacts	, ig. i. 00, 10	with test button	24VDC	7-1393091-0
MT321048	11-pin		Thurstoon Success	48VDC	7-1393091-1
MT321060	11 6			60VDC	7-1393091-2
MT321110				110VDC	7-1393091-4
MT321220				220VDC	7-1393091-7
MT323024			DC+LED+test button	24VDC	8-1393091-4
MT3230C4			DC+LED+PT+TB	24VDC	7-1393091-9
MT326012			AC	12VAC	9-1393091-6
MT326024			test button	24VAC	9-1393091-7
MT326048			teet batteri	48VAC	9-1393091-8
MT326115				115VAC	1393092-1
MT326230				230VAC	1393092-2
MT328024			AC+LED	24VAC	1393092-4
MT328115			test button	115VAC	1393092-7
MT328230			lest battori	230VAC	1393092-8
MT331024		AgNi 90/10	DC	24VDC	1-1393092-1
MT331110		gold plated	with test button	110VDC	1-1393092-1
MT331220		gold plated	With test button	220VDC	1-1393092-5
MT333024			DC+LED+test button	24VDC	1-1393092-8
MT3330C4			DC+LED+lest button DC+LED+PD+TB	24VDC 24VDC	1-1393092-6
MT333110			DC+LED+PD+1B DC+LED	110VDC	2-1393092-0
MT333220			test button	220VDC	2-1393092-0
MT336115			AC	220VDC 115VAC	2-1393092-2
MT336230			test button	230VAC	2-1393092-5
			AC+LED		
MT338024 MT338115				24VAC 115VAC	2-1393092-7
			test button		8-1415025-1
MT338230				230VAC	2-1393092-8